CULVER CITY POLICE DEPARTMENT

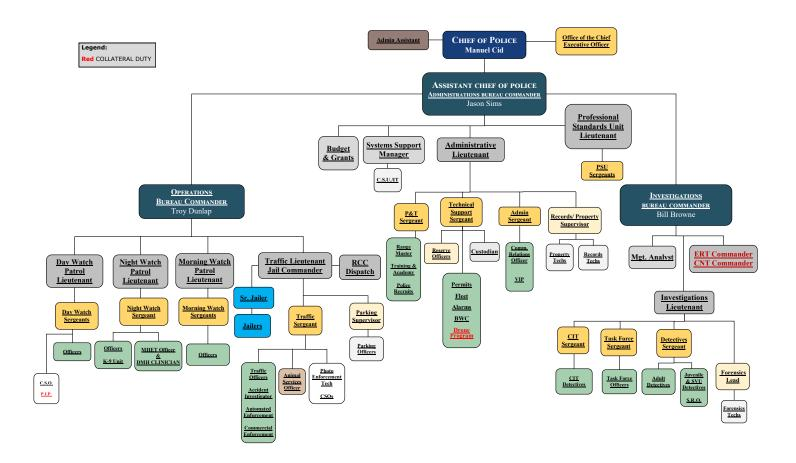
MONTHLY REPORT
JUNE 2021

TABLE OF CONTENTS

ADMINIS	TRATIVE BUREAU		3
Org	anizational Chart		3
Pers	sonnel & Training		4
Use	of Force		5
Cor	nplaints		5
OPERATI	ONS BUREAU		6
Res	ponse Time		6
Call	s for Service		6
Poli	ce Reports		7
Mer	ntal Health Related (MHR) Contacts		7
Dro	ne Utilization Log		8
Aniı	mal Services		8
Parl	king Citations		9
Red	Light Photo Enforcement		9
Traf	fic Citations		10
Traf	fic Collisions		10
Rac	ial Identification and Profiling Act (RIPA	4)	12
Traf	fic Stop Detentions & Results (by Race))	12
	entions by Type		13
Sea	rch & Yield Results		13
INVESTIC	ATIONS BUREAU		14
GRO	DUP A CRIMES		14
GRO	DUP A CASE CLEARANCE		15
GRO	DUP B CRIMES (Arrests Only)	JUVENILE DIVERSION	15
Reported	Crime		16
Rep	orted Annual Violent Crime Suspect De	escription (by Race)	16
Rep	orted Month Violent Crime Suspect De	escription (by Race)	16
Reported	Arrests		19
Arre	ests (by Race)		19
202	1 Arrests (Community Generated vs. Po	olice Initiated)	20
201	9-2021 (YTD) Community Generated vs	. Police Initiated Arrests	21
201	9-2021 (YTD) Community Generated vs	. Police Initiated Arrests (by Race)	21
201	9-2021 Police Initiated Arrests by Crime	э Туре	22
201	9-2021 Community Generated Arrests I	by Crime Type	23

ADMINISTRATIVE BUREAU

Organizational Chart



CULVER CITY POLICE DEPARTMENT

Personnel & Training

Non-Sworn Staff Openings:

(1) C.S.U. Information Technology (1) Parking Supervisor

(1) Community Services Officer

(3) Jailers

(1) Parking Enforcement Officer

Total Non-Sworn Staff:

(1) Records/Property Supervisor

(1) Property Technician

(1) Animal Services Officer

Total Sworn Staff:

Sworn Staff Openings:

(8) Police Officers

113

8

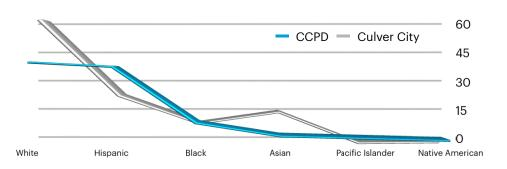
Total Police Department Staff: 157 Injured on Duty / Long Term Leave: 17

GENDER	Dept Personnel	%	Sworn Personnel	%	Non-Sworn Personnel	%	Dept Supervision	%
Male	117	83%	96	91%	21	59%	28	97%
Female	23	17%	9	9%	14	41%	1	3%
TOTAL	140	_	105	_	35	_	29	_

RACE	Dept Personnel	%	Sworn Personnel	%	Non-Sworn Personnel	%	Dept Supervision	%
White	54	39%	47	45%	8	24%	11	38%
Hispanic	52	37%	37	35%	15	44%	10	34%
Black	15	11%	8	8%	6	18%	3	10%
Asian	7	5%	5	5%	2	6%	2	7%
Pacific Islander	6	4%	3	3%	3	9%	1	3%
Middle Eastern	5	3%	5	5%	0	0%	3	10%
TOTAL	139	_	105	_	34	_	29	_

Culver City Population

RACE	TOTAL	%
White	23,450	60%
Hispanic	9,025	23%
Black	3,694	9.5%
Asian	5,742	15%
Pacific Islander	17	0.04%
2+ Races	2,361	6%
Native American	191	0.5%
Misc. Race	3,364	9%
TOTAL	38,883	



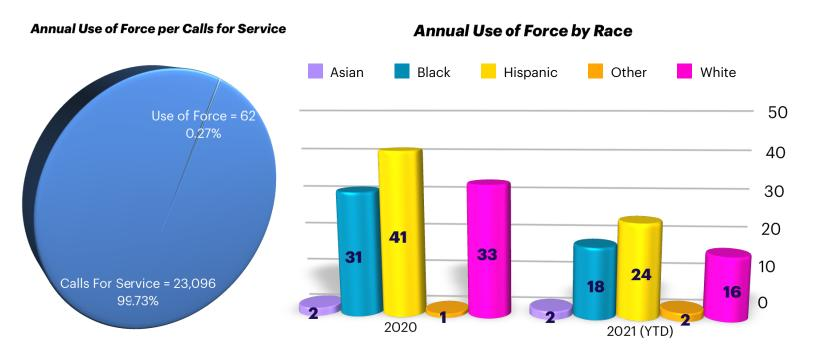
Demographics of Police Department vs. Culver City Population

 $[\]hbox{**Per U.S. Census Bureau, Middle Eastern is included the White category based on region of origin.}$

Use of Force

JUNE 2021 Totals

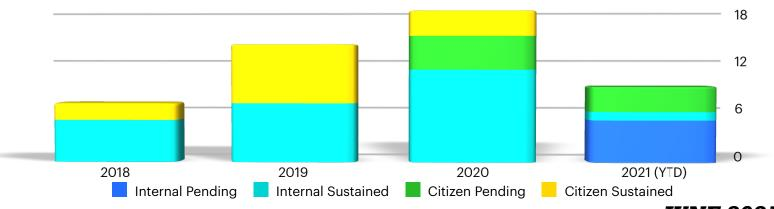
Use of Force	Calls for Service	Use of Force %
7	3,931	0.17%



Complaints

Annual Complaints and Findings

YEAR	CITIZEN COMPLAINTS	PENDING	SUSTAINED	INTERNAL COMPLAINTS	PENDING	SUSTAINED
2018	20	0	2	9	0	5
2019	18	0	7	7	0	7
2020	23	1	4	11	0	11
2021	6	3	0	6	5	1



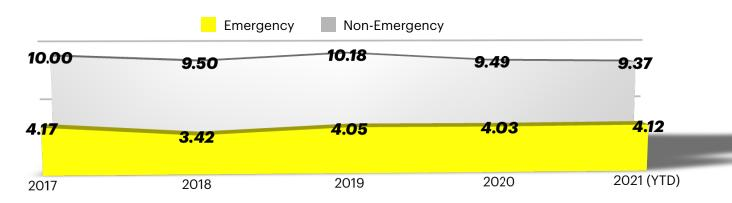
IUNE 2021

OPERATIONS BUREAU

Response Time

	MAY 2021 (Previous Month)	JUNE 2021 (This Month)	JUNE 2020 (This Month Last Year)
EMERGENCY	5:17	4:08	3:34
NON-EMERGENCY	9:54	9:50	9:15

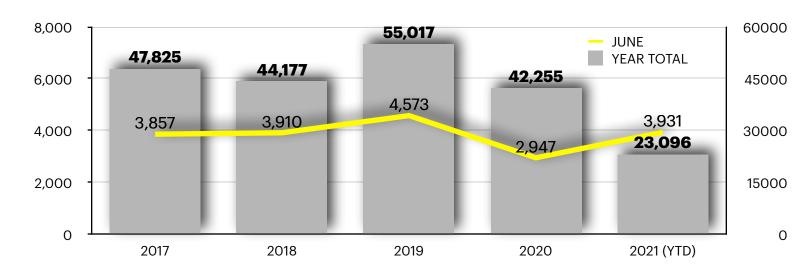
Annual Average Response Time



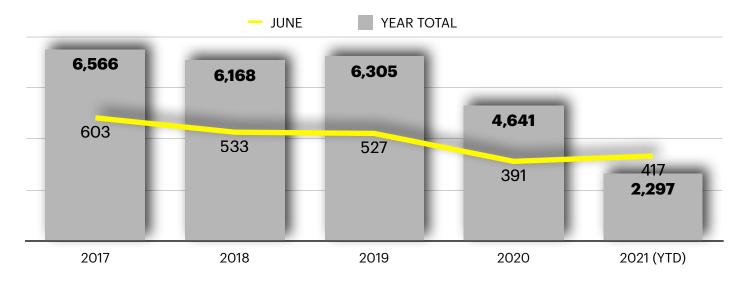
Calls for Service

	MAY 2021 (Previous Month)	JUNE 2021 (This Month)	JUNE 2020 (This Month Last Year)	2020-2021 PROJECTED ANNUALIZED CHANGE
Total Calls for Service	4,186	3,931	2,947	9.3%

^{*}The total calls for service include all priorities, event entries, and officer initiated calls.



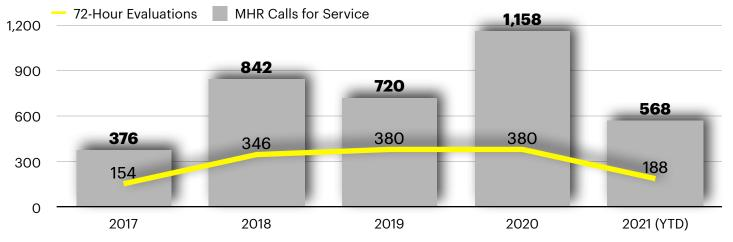
Police Reports



	MAY 2021	JUNE 2021	JUNE 2020
	(Previous Month)	(This Month)	(This Month Last Year)
Police Reports	398	417	340

Mental Health Related (MHR) Contacts

	MAY 2021 (Previous Month)	JUNE 2021 (This Month)	JUNE 2020 (This Month Last Year)	2020-2021 PROJECTED ANNUALIZED CHANGE
72-Hour Evaluations	40	23	21	-1%
MHR Calls for Service	100	90	69	-1.9%



Annual Mental Health Calls for Service and 72-Hour Evaluations

JUNE 2021

Drone Utilization Log

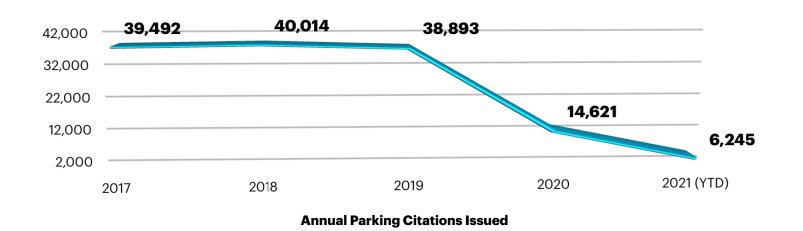
PILOT	DR#	DATE	TIME	LOCATION	DEPLOYMENT CRITERIA	INCIDENT DISPOSITION	SUBJECT DESCRIPTION
Campos	21-1962	6/9	1650	2331 S. Ridgeley Dr Los Angeles	Search Warrant	Evidence Recovered	None
Grant	21-2161	6/11	0000	3556 Rosewood Ave Los Angeles	Search Warrant	Evidence Recovered	Female Hispanic 51 years old
Railsback	21-2444	6/22	0359	32nd St & Vista Dr Manhattan Beach	Perimeter Search for Felony Suspects	Evidence Recovered	5 Male Juveniles 13-17 years old
Simon	21-2155	6/22	0705	5400 blk Kinston Ave Culver City	Search Warrant	Suspect Not Located	Male Hispanic
Garcia	21-2454	6/22	0600	2921 La Cienega Blvd Culver City	Perimeter Search for Felony Suspect	Roof Check / Suspect Not Located	Unknown
Garcia	21-2459	6/22	1300	11455 Jefferson Blvd Culver City	Perimeter Search for Felony Suspect	Suspect Not Located	Male Black 18-25 years old

Animal Services

Animal Calls	MAY 2021 (Previous Month)	JUNE 2021 (This Month)	JUNE 2020 (This Month Last Year)
CCPD Handled Calls	66	47	74
Investigations	3	5	8
Bites	1	3	1
ASO Call Volume	57	67	37
Coyote Activity			
Sightings	0	1	1
Encounters	0	0	0
Animal Kills	2	3	4

Parking Citations

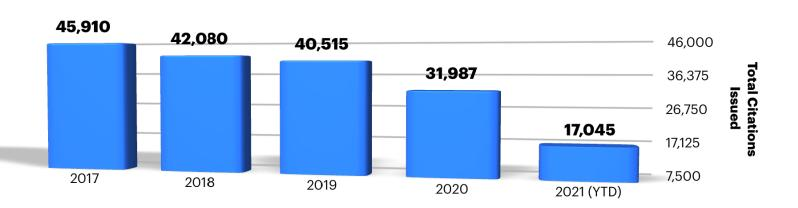
	MAY 2021 (Previous Month)	JUNE 2021 (This Month)	JUNE 2020 (This Month Last Year)	2020-2021 PROJECTED ANNUALIZED CHANGE
Parking Citations Issued	1,328	1,269	278	-14.6%



Red Light Photo Enforcement

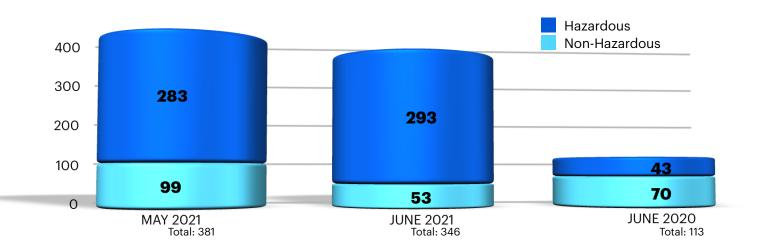
**Twenty cameras installed with Automated Traffic cement equipment were fully operational.

	MAY 2021 (Previous Month)	JUNE 2021 (This Month)	JUNE 2020 (This Month Last Year)	2020-2021 PROJECTED ANNUALIZED CHANGE
Citations Issued	2,885	3,740	2,411	6.6%



Traffic Citations

	2019	2020	2021 (YTD)	2020-2021 PROJECTED ANNUALIZED CHANGE
Hazardous	3,200	1,233	1,709	177%
Non-Hazardous	2,438	872	572	32%
Total	5,638	2,105	2,281	116.7%



Traffic Collisions

	MAY 2021 (Previous Month)	JUNE 2021 (This Month)	JUNE 2020 (This Month Last Year)	2020	2021 (YTD)	2020-2021 PROJECTED ANNUALIZED CHANGE
Fatal	0	0	0	1	0	-100%
Injury	14	13	11	131	75	14.5%
Non-Injury Reports	11	7	7	73	51	39.7%
Non-Injury Info Exchange	75	83	49	810	372	-8.1%



June

-120

Feb

Jan

April

May

March

Traffic Collision Trend (2020–2021)

July

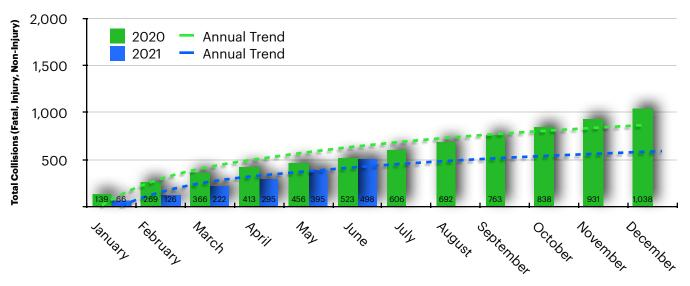
August

Sept

Oct

Nov

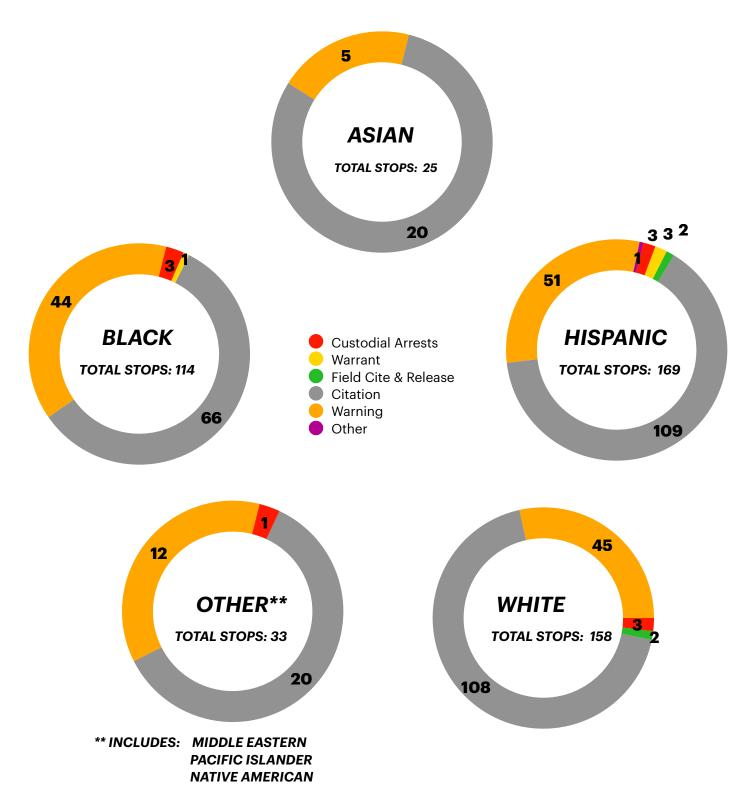
Dec



Racial Identification and Profiling Act (RIPA)

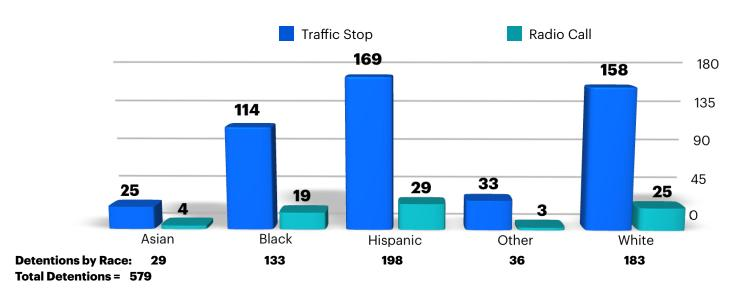
In accordance with California Assembly Bill 953, the Culver City Police Department began collecting data regarding subject detentions. Among other things, data collected includes the perceived race or ethnicity, gender, and approximate age of person detained, reasons(s) for the detention, whether or not a search was conducted and the result(s) of the detention.

Traffic Stop Detentions & Results (by Race)



Detentions by Type

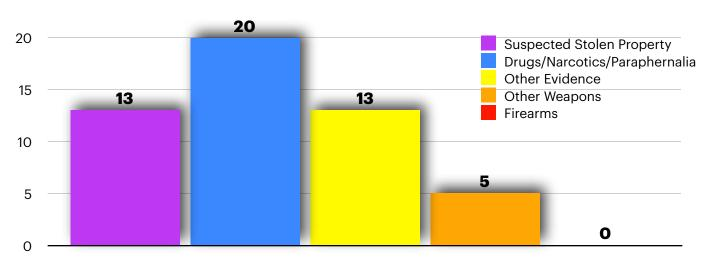
Traffic Stop vs. Radio Call Detentions



In the month of June 2021, there were a total of 562 incidents in which a subject(s) were detained. Of those incidents, 97 incidents involved a search of the subject(s) and/or their property. Of those searches, evidence and/or contraband was discovered in 32 incidents.

Search & Yield Results

	Search Occurred	Evidence/Contraband Located	Search/Yield %
TOTAL Incidents	97	32	33%



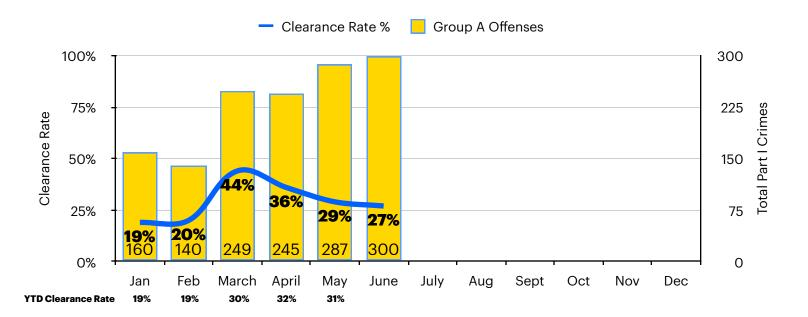
INVESTIGATIONS BUREAU

*Beginning March 1, 2021, the Culver City Police Department implemented the National Based Incident Reporting System (NIBRS) to improve the overall quality of the crime data collected. NIBRS provides the circumstances and context for crimes in more detail than the traditional Summary Report System (SRS). As of January 1, 2021, the Federal Bureau of Investigation (FBI) made the nationwide implementation of NIBRS a top priority to provide more useful statistics to promote constructive discussion, measures and informed policing. NIBRS establishes a new baseline that more precisely captures reported crime in a community.

GROUP A CRIMES

	MAY 2021	JUNE 2021	JUNE 2020	2020	2021	2020-2021 PROJECTED ANNUALIZED CHANGE
Murder	0	0	0	0	0	0%
Homicide	0	0	0	2	0	-100%
Rape / Sexual Assault	1	3	0	5	13	420%
Aggravated Assault	15	14	11	131	74	13%
Simple Assault	24	19	2	50	76	204%
Kidnapping	1	2	0	1	5	500%
Human Trafficking	0	0	0	0	0	0%
Robbery	5	8	5	68	43	26.4%
Total Violent Crime	46	46	18	257	211	64.2%
Burglary	28	58	31	314	175	11.4%
Larceny/Theft	100	87	79	1,059	535	1%
Motor Vehicle Theft	27	11	17	160	113	41.3%
Arson	0	1	1	9	4	-11%
Total Property Crime	155	157	130	1,542	827	7.3%
Weapons Law Violations	4	3	1	58	33	13.8%
Vandalism	33	31	14	176	148	68%
Financial Crime	21	30	28	146	130	78.1%
Stolen Property	5	4	1	11	18	227%
Drug/Narcotics	12	12	7	185	82	-11.3%
Drug Paraphernalia	11	11	3	100	57	14%
Pornography	0	0	0	1	0	-100%
Prostitution	0	0	0	0	0	0%
Gambling	0	0	0	0	0	0%
Animal Cruelty	0	0	1	3	0	-100%
GROUP A TOTAL	287	294	203	2,479	1,516	22.3%

GROUP A CASE CLEARANCE



GROUP B CRIMES (Arrests Only)

	ARREST	2021 (YTD)
Bad Checks	0	0
Curfew/Loitering	0	0
Disorderly Conduct	1	3
DUI	9	60
Drunkenness	0	6
Family Offenses	0	0
Liquor Law Violations	0	0
Peeping Tom	0	0
Runaway	0	0
Trespassing	3	19
All Other Offenses	20	136
Total Group "B"	33	226

JUVENILE DIVERSION

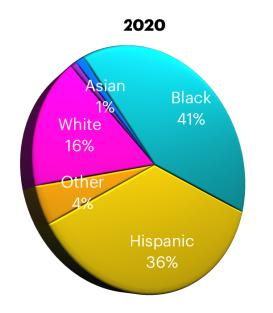
	BOOKED	CITED	TOTAL	DIVERTED
Asian	0	0	0	0
Black	1	1	2	1
Hispanic	1	0	1	1
Other	0	0	0	0
White	0	0	0	0
TOTAL	2	1	3	2

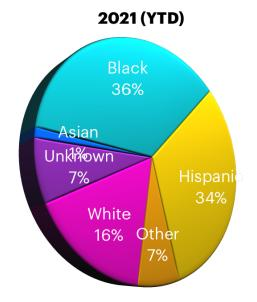
^{**}The number of diverted youths each month may include youths arrested in previous months.

REPORTED CRIME

Reported Annual Violent Crime Suspect Description (by Race)

	Asian	Black	Hispanic	Other	White	UNKNOWN	TOTAL
2020	3	95	82	10	36	3	230
2021	2	60	56	11	26	12	167





Reported Month Violent Crime Suspect Description (by Race)

*VIOLENT CRIME is defined by the FBI Uniformed Crime Reporting Program as Aggravated Assault, Robbery, Forcible Rape, and Homicide.

**Suspect RACE is based on the description(s) provided by the victim(s), witness(es) and/or arrest.

ASIAN	BLACK	HISPANIC	OTHER	WHITE	UNKNOWN	TOTAL
0	12	14	2	7	2	37

DR#	CRIME	WEAPON USED	DATE	LOCATION	SUSPECT DESCRIPTION	# SUSPECTS	CASE STATUS
21-2140	Carjacking	Hands/Feet	6/1	Eastham Dr/National Bl	Male Other	1	Suspect Arrested
21-2174	Aggravated Assault	Hands/Feets	6/3	10500 blk Jefferson Blvd	Male Black	1	Open
21-2186	Aggravated Assault	Hands/Feet	6/4	5500 blk Kinston Ave	Male Black	1	Suspect Arrested

CULVER CITY POLICE DEPARTMENT

DR#	CRIME	WEAPON USED	DATE	LOCATION	SUSPECT DESCRIPTION	# SUSPECTS	CASE STATUS
21-2206	Rape	Unconscious Victim	6/5	12500 blk Washington Pl	Male White	1	Closed
21-2234	Aggravated Assault	Knife	6/6	8900 blk Lindblade St	Female Hispanic	1	Closed
21-2237	Aggravated Assault	Hands/Feet	6/7	5990 Green Vally Cir	Male Black	1	Suspect Arrested
21-2236	Aggravated Assault	Knife	6/7	6300 Slauson Ave	Male Black	1	Open
21-2244	Aggravated Assault	Bite	6/9	Cota St / Pickford Way	Female White	1	Suspect Arrested
21-2256	Aggravated Assault	Hands/Feet	6/9	6000 Sepulveda Blvd	Male Black	1	Suspect Arrested
21-2266	Aggravated Assault	Bicycle Seat	6/10	3802 Culver Center	Male Hispanic	1	Open
21-2274	Aggravated Assault	Hands/Feet	6/10	3900 blk Sepulveda Blvd	Male Hispanic	1	Suspect Arrested
21-2282	Aggravated Assault	Hands/Feet	6/11	4200 blk East Blvd	Male Hispanic	1	Suspect Arrested
21-2286	Aggravated Assault	Hands/Feet	6/11	Higuera St / Carson St	Female Hispanic	1	Suspect Arrested
21-2298	Aggravated Assault / Kidnapping	Hands/Feet	6/12	11100 blk Orville St	Male White	1	Pending
21-2302	Aggravated Assault	Strangulation	6/12	4100 blk Milton Ave	Male White	1	Suspect Arrested
21-2306	Aggravated Assault	Hands/Feet	6/12	6300 Hetzler Rd	Male Hispanic	1	Suspect Arrested
21-2312	Robbery	Knife	6/13	9290 Culver Blvd	Male Hispanic	1	Open
21-2316	Aggravated Assault	Hands/Feet	6/14	Washington Blvd / Redwood Ave	Male White	1	Open
21-2338	Carjacking	Hands/Feet	6/14	3715 Robertson Blvd	Male Hispanic Male White	2 1	Open
21-2347	Aggravated Assault	Hands/Feet	6/15	10100 blk Washington Blvd	Male Hispanic	1	Closed
21-2354	Robbery	Hands/Feet	6/16	5500 blk Sepulveda Blvd	Male Unknown	1	Open
21-2374	Aggravated Assault	Firearm	6/17	11400 blk McDonald St	Unknown	1	Open

CULVER CITY POLICE DEPARTMENT

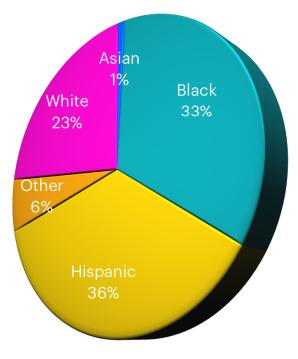
DR#	CRIME	WEAPON USED	DATE	LOCATION	SUSPECT DESCRIPTION	# SUSPECTS	CASE STATUS
21-2400	Aggravated Assault	Hands/Feet	6/18	5100 Pickford Way	Female Black	1	Suspect Arrested
21-2417	Aggravated Assault	Hands/Feet	6/19	4040 Duquesne Ave	Male Black	1	Suspect Arrested
21-2459	Robbery	Hands/Feet	6/22	11455 Jefferson Blvd	Male Black	1	Open
21-2483	Aggravated Assault	Hands/Feet	6/24	6000 Sepulveda Blvd	Female Black	1	Closed
21-2488	Aggravated Assault	Hands/Feet	6/24	13300 blk Washington Blvd	Male Hispanic	1	Suspect Arrested
21-2614	Aggravated Assault	Hands/Feet	6/25	4100 blk Duquesne Ave	Male Black	1	Open
21-2516	Aggravated Assault	Knife	6/26	4900 blk Overland Ave	Male White	1	Suspect Arrested
21-2528	Robbery	Hands/Feet	6/27	10800 blk Oregon Ave	Male Hispanic Female Other	1 1	Suspects Arrested
21-2532	Aggravated Assault	Hands/Feet	6/27	11455 Jefferson Blvd	Male Hispanic	1	Open
21-2553	Robbery	Hands/Feet	6/28	Sepulveda Blvd / Centinela Ave	Male Hispanic	1	Open
21-2571	Robbery	Firearm	6/29	6000 Sepulveda Blvd	Male Black	2	Open

REPORTED ARRESTS

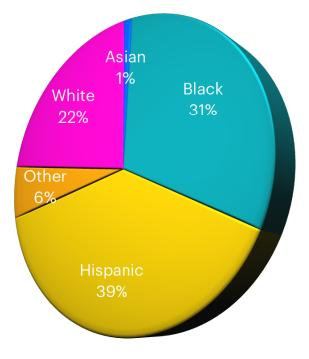
	MAY 2021 (Previous Month)	JUNE 2021 (This Month)	JUNE 2020 (This Month Previous Year)	2019	2020	2021 (YTD)	2020-2021 PROJECTED ANNUALIZED CHANGE
Jail Bookings	63	56	49	1,469	805	366	-9%
TOTAL ARRESTS	92	76	68	2,312	1,228	498	-19%
Culver City Resident	9	0	5	254	83	36	-13.2%
Non-Culver City Resident	83	76	63	2,058	1,094	461	-15.7%

Arrests (by Race)

	Asian	Black	Hispanic	Other	White	TOTAL
MAY 2021	1	24	40	7	20	92
JUNE 2021	2	25	23	4	22	76
2017	37	941	840	146	446	2,410
2018	21	754	785	163	478	2,201
2019	27	761	825	118	581	2,312
2020	9	387	476	73	283	1,228
2021	5	156	195	30	112	498



2018-2020 Arrests by Race

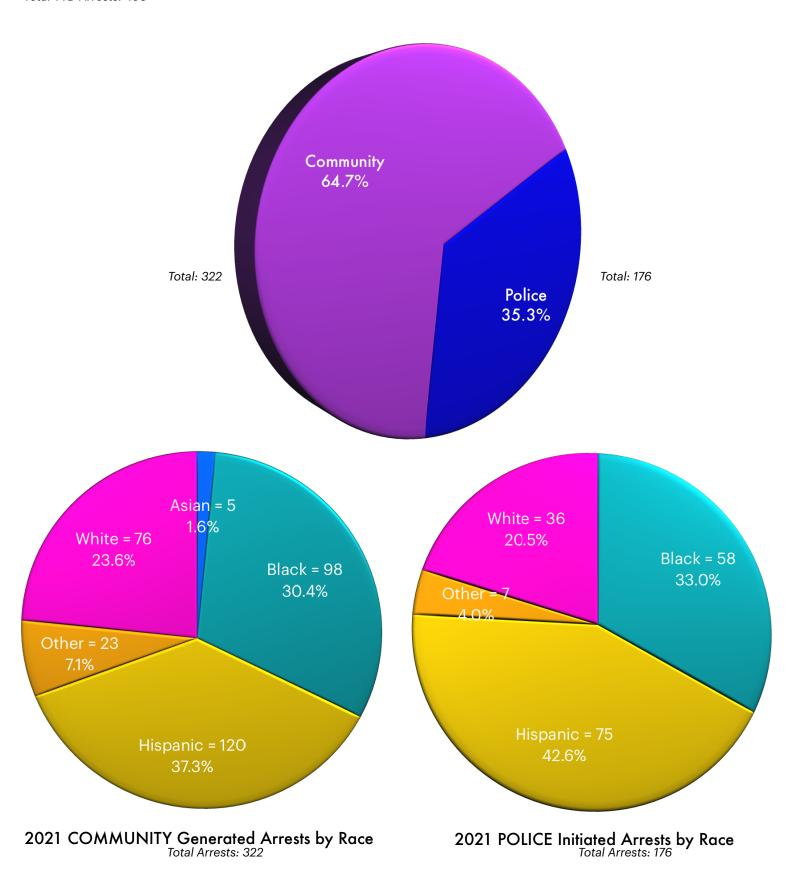


2021 (YTD) Arrests by Race

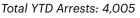
JUNE 2021

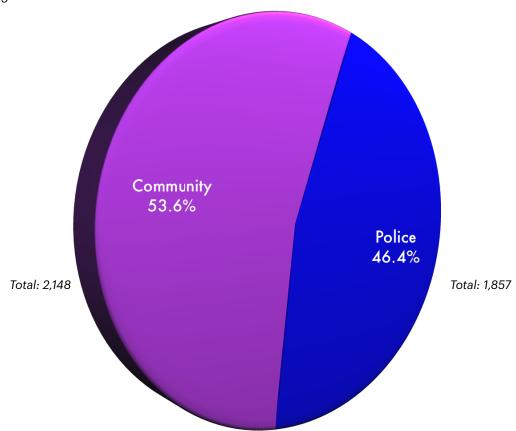
2021 Arrests (Community Generated vs. Police Initiated)

Total YTD Arrests: 498

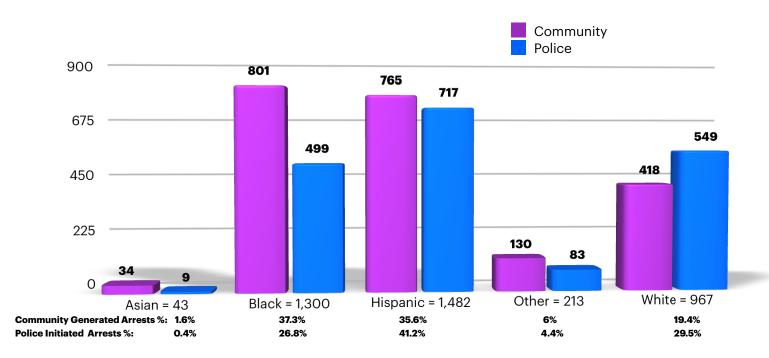


2019-2021 (YTD) Community Generated vs. Police Initiated Arrests

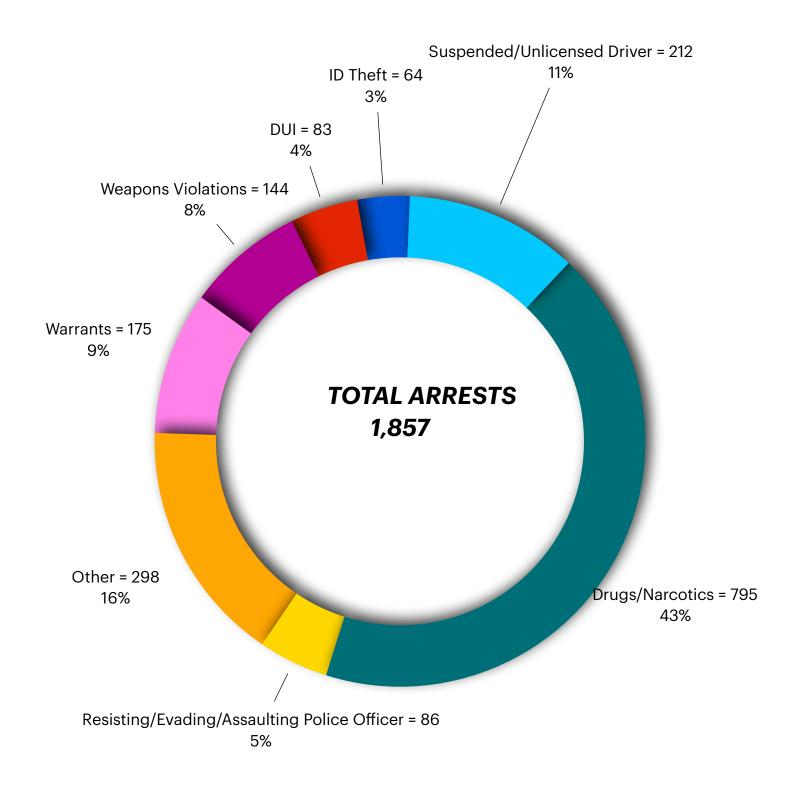




2019-2021 (YTD) Community Generated vs. Police Initiated Arrests (by Race)



2019-2021 Police Initiated Arrests by Crime Type



2019-2021 Community Generated Arrests by Crime Type

